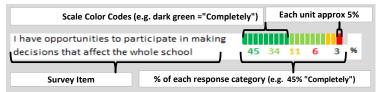
HOW TO READ THIS REPORT



MEASURE SCORES

Scores are calculated by aggregating the response items in that measure, giving more weight to those reponse items that are harder to agree with.

 Because schools are compared to other schools in the district, performance may be labeled "weak" despite having a majority of positive responses to individual items.



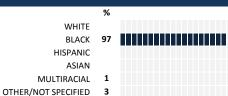
0-19 VERY WEAK

RESPONSE RATE

My School's Response Rate > 75%

- Results not reported for schools with a response rate less than 30%.
- Response rate estimated by dividing the school's April 2015 enrollment by total number of children parents report having at the school.

SURVEYED PARENT RACE



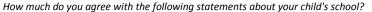
SCHOOL RECOMMENDATION

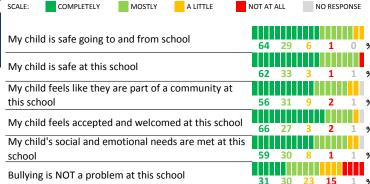
How likely are parents to recommend this school, on a scale of 1 to 10?

My School's Average Score

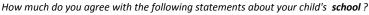
7.7

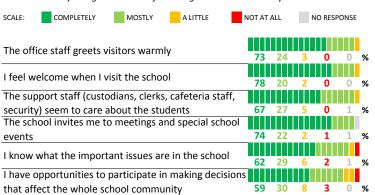
SCHOOL SAFETY





SCHOOL COMMUNITY





QUALITY OF FACILITIES

EXCELLENT

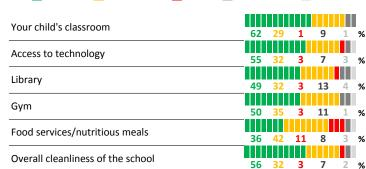
SCALE:

My School's Score	54	NEUTRAL
-------------------	----	---------

How would you rate the quality of the following facilities at your school?

POOR

SATISFACTORY



PARENT-TEACHER PARTNERSHIP

My School's Score	64	STRONG
-------------------	----	--------

How much do you agree with the following statem	ents ab	out yo	ur chi	ild's		
teacher?						
SCALE: COMPLETELY MOSTLY A LITTLE	NOT	AT ALL	1	NO RESF	ONSE	
The teacher(s) respects me	87	10	1	1	1	%
The teacher(s) does his or her best to help my chil	d					
learn	8.	11	3	0	1	%
The teacher(s) always has my child's best interest	in					
mind	80	15	3	1	1	%
I am comfortable sharing my concerns with this			ТŬ	min	ПÎ	,,,
teacher(s)	7	17	3	1	1	%
teacher(s)			тŤ	min	ПĨ	,,
My child can learn a lot from this teacher(s)	Q.	1/	2	1		%
My child will be more successful as an adult becau	150	14			ıŭ	<i>/</i> °
•	136	26		1	1	%
of this teacher(s)	. 0:	20	3		nin.	70
The teacher(s) let me know what they are working	3	M	ШÜП		Щ	
on in class	/	22	3	1	1	%
The teacher(s) contacts me personally to discuss n	ny 📗	ЩЦ				
child (strengths, weaknesses)	67	21	6	5	1	%
The teacher(s) provides suggestions for how to						

ADDITIONAL ITEMS

SCALE: COMPLETELY MOSTLY A LITTLE	NOT AT ALL NO RESPONSE
I'm happy with my child's summer learning opportunities.	41 38 13 6 3 %
I feel like grading practices in this school are fair	55 36 8 1 0 %
The children at this school respect the school staff	43 43 12 2 0 %
School ID - 610086 Network - Network 13	



support my child in school

DON'T KNOW/DNA NO RESPONSE